

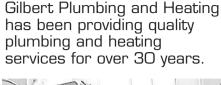


GILBERT PLUMBING E **H**EATING

Plumbing & Heating Specialists



We offer full heating equipment service including new installations, repairs and service contracts.





We provide commercial and residential services for any heating or plumbing system installation and repairs.

> Contact us for details or for an estimate.

Gilbert Plumbing and Heating...Quality without Compromise!

Buderus

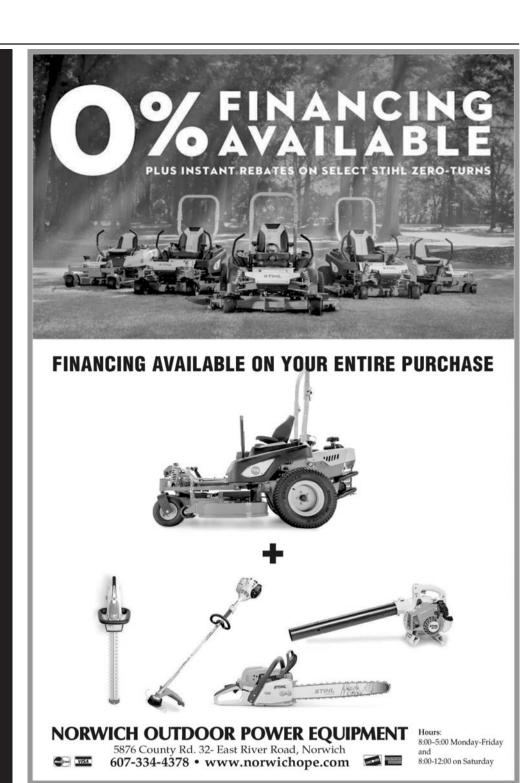


Thermo Pride

24/7 EMERGENCY SERVICE

PO Box 96, Gilbertsville, NY 13776 www.gilbertph.com 607-783-2289







Gretna

(formerly Otsdawa Greenhouse)

Beautiful hanging baskets impatiens, geraniums & more!

Stop and See You!

Gretna Gardens

"We Make Your Day Beautiful" 2664 State Highway 7 • Otego, NY

607-267-1707

Hours: Mon.-Sat. 9 am - 6 pm; Sun. 9 am - 5 pm 🗳



Don't Buy a Pole Barn Package Until You've Contacted Us!

We Offer Competitive Pricing and Guarantee Satisfaction.

POLE BARN PACKAGE

24' X 32' X 10' **POST FRAME PACKAGE:**

MATERIAL PACKAGE

• Pre-Engineered Wood Trusses (6/12 Pitch, 4' O/C)

• 4.125 x 5.187 Structural Glulam 3 Ply Eave Posts (8' O/C)

• 4.125 x 5.187 Structural Glulam 3 Ply Gable Posts (10' O/C)

• 2 x 8 Treated Skirt Boards (1 Row) • 2 x 4 Wall Girts (24" O/C) and Roof Purlins (24" 0/C)

• 2 x 10 Double Top Girt Truss Carrier

• 1/4" M W I Dbl. Bubb. Dbl. Foil Temp Shield Insulation on Roof Beige Evertast II Traditional Steel Siding

Ivy Evertast II Traditional Steel Roof

One Bag of Concrete Mix Per Post Hole

DOORS & WINDOWS

• Two Clopay 9 x 8 4300 Series Ins. Overhead Door Ins. Stds · One 3' 9 Lite Entry Door

12" OVERHANG ON ALL SIDES W/ VENTED ALUM. SOFFIT

FASTENERS

• 1 1/2 Inch Screw for Steel Wall, Roof Panels

• 5 In. Ledger Lock Screw for Truss Carrier

• 3 1/2 In. Galv. Pole Bam Nails for Skirt Board · Galvanized Steel Framing Nails


DETAILED BUILDING PLANS

2726 State Hwy. 7, Bainbridge, NY (Located Between Rte. 8, Sidney and Bainbridge, NY)

607-967-4877 www.metalroofingandmetalsiding.com







KEEP YOUR POWER ON, EVEN WHEN THE POWER'S OUT.

Whenever there's an outage, KOHLER® generators keep your lights on, your fridge cold and your house cozy. And they can power your entire home.* No matter the weather, we're with you.

From engines to generators, we give the world power.



Plumbing • Heating • Air Conditioning

Commercial | Residential | Industrial Custom Duct Fabrication

607-336-5572

6053 Co. Rd. 32, Norwich, NY 13815 www.avoliobrothers.com brothers@centralny.twcbc.com

From concept to completion, we bring your dream space to life with:

- Expert in-house installation- no subcontractors
 - Custom designs tailored to your style
 - A fully stocked retail showroom for all your tile & marble needs

Your locally owned and operated Kitchen & Bath Design Center



Nappi Tile and Marble



Come in and visit us today!



NappiTileandMarble.com 10700 Rte. 23, Suite 2, Davenport Center $607 - 278 - 6411 \bullet 1 - 866 - 882 - 2650$

Now Selling Cabinets

Let Our Designer Create A Cabinet Layout For You







- CABINETS
- SINKS & FAUCETS
- COUNTERTOPS
- FLOORING
- TILE







COUNTERFITTERS LLC

Your One-Stop Kitchen Dream Shop!

2319 State Highway Route 20 Carlisle, NY

(518) 833-2740

Facebook@WarrenCounterfitters • Counterfittersandmore@gmail.com

SPRING

Tips when hiring a contractor

Contractors perform important work for millions of homeowners every day. Home improvement projects are complicated undertakings, and the experience of skilled contractors can ensure jobs are completed on time and within homeowners' budgets.

Homeowners have undoubtedly heard horror stories from neighbors about projects that have gone awry. Projects can go sideways for a number of reasons, but a skilled contractor can help homeowners navigate such situations successfully. That underscores how important it can be to find the right professional for the job. The following are some tips homeowners can consider as they look to hire a contractor.

- Identify which professional you need. Some contractors are of the jack-ofall-trades variety, but many specialize in a particular line of work. It's important that homeowners identify which type of contractor they should work with prior to starting a project. This requires homeowners to define the goal of the project (i.e., new wood floor installation), which can serve as a springboard into finding the right type of contractor.
- Prioritize building safety. Safety should be the utmost priority for homeowners and contractors alike. Prior to hiring a contractor, homeowners should identify any safety restrictions that might be enforced by local governments and take note of all the permits necessary to get a job done. Homeowners can then discuss those restrictions and permits as they interview contractors. Projects that do not adhere to code are illegal and can compromise homeowners' ability to sell their homes in the future. So it's vital to work with contractors who are familiar with local codes and aware of

Do you need a home



HOMES AVAILABLE NOW!

Stop in and let one of our knowledgeable salespeople help you find your dream home.

Call for more information 315-858-2100



3787 US Hwy 20, Richfeld Springs, NY 13439 Hours: Mon.-Fri. 9-5; Sat.11-3; Closed Sun. See our website for other GREAT Homes on Display: www.betterhomesandtransport.com

Your Affordable Housing Solution

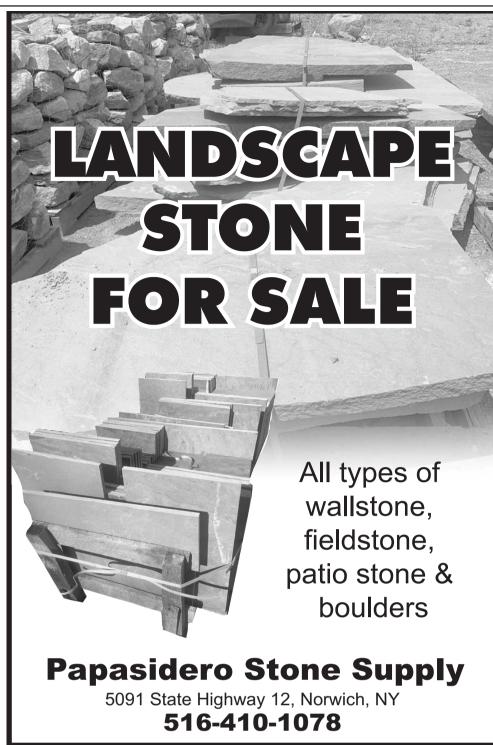
ROVEMENT



which permits are necessary to ensure a project can go forward.

- Insist on written estimates. Handshake agreements offer no protection to homeowners or contractors, so estimates indicating what will be done and how much the project will cost should be provided. Homeowners should insist on receiving written estimates and interpret an unwillingness to provide one as a significant red flag.
- Know your rights. Laws vary by region, but in general homeowners have a right to a written contract and contractors are obligated to provide a copy of that contract signed by both parties. That contract must be provided prior to the start of the project. The contract should provide a detailed account of the work that will be done, as well as a timeline indicating important dates that components of the project will begin and be completed. The contract also should detail materials and who is providing them. Details regarding payments, guarantees and warranties also should be cited.
- Do not pay in cash. Some contractors may suggest that the project will cost less if they're paid in cash. However, home improvements should never be cash transactions. Cash does not indicate proof of payment, which can be problematic if a dispute arises.

Contractors help homeowners turn dream projects into reality. Homeowners can employ various strategies to ensure they find the right professional for their home improvement project. TF245935





COMFORT^o



Personalized room-by-room control keeps everyone happy

• Control from anywhere via LG SmartThinQ® app on a smartphone

· Ducted and non-ducted systems offer broad design flexibility

· Industry-leading energy efficiency and superior heating

Discover why homeowners who choose LG Air Conditioning Technologies enjoy greater comfort.



Contact your local LG representative for more information: 607-336-5572

6053 Co. Rd. 32, Norwich, NY 13815 brothers@centralny.twcbc.com



©2023 LG Electronics U.S.A., Inc., Englewood Cliffs, NJ. All rights reserved. LG Life's Good is a registered trademark of LG Corporation



Did you know?

Certain home improvement projects are more complex than others. Projects that involve working with gas lines are among the most complicated and risky undertakings, and even seasoned do-it-yourselfers are urged to leave such tasks to certified professionals. According to Angi, the average cost to move a gas line is between \$15 and \$25 per linear foot, and homeowners can expect to pay an additional \$1 to \$10 per linear foot for pipe materials. A natural gas plumber can install, extend and repair natural gas lines and ensure that the project is completed safely, on time and within homeowners' budgets. Angi notes that the average cost to move a gas line is between \$250 and \$750 for the whole project. However, if a buried line must be excavated, that cost could run into the thousands of dollars, SH222678

Did you know?

It's no secret that a good-looking lawn can entice buyers when selling a home, but homeowners may not realize just how much they can benefit from even the smallest investments of time and money in their home exteriors. According to the Top Agent Insights Q2 2019 Report from HomeLight, low-cost outdoor home improvements to a landscape provide sizable returns on investment. For example, the report found that a \$268 investment in a lawn care service can lead to a \$1,211 increase in home value at resale. Similarly, \$340 worth of fresh mulch can increase home value at resale by \$769. More than 85 percent of real estate professionals recommended other small and simple projects, including removing dirt, grime and cobwebs from a home entrance and trimming trees and shrubs prior to putting a home on the market. GT224830

RETRACTABLE FABRIC ROOF & LOUVERED PERGOLA® AWNINGS

SUNAIR AWNINGS AND PERGOLAS OFFER ENDLESS POSSIBILITIES AND ARE THE ULTIMATE PROTECTION FOR YOUR PATIO OR DECK.



MOTORIZED ADJUSTABLE PERGOLAS



RETRACTABLE PATIO AWNINGS



ROLL DOWN BUG SCREENS

10 \$250 OFF

SUNAIR® OR SUNTUBE® MODEL LATERAL ARM

SUNAIR

With this coupon. Must submit at time of order. Not valid with other offers or previous sales. Offer available on installed lateral arm awnings only purchased at regular price. Expires 7-30-25.





No Power? No Problem!

Don't be left out in the cold this winter. A Fireplace Xtrordinair® or Lopi® hearth appliance can provide your family with warmth & comfort even when the power goes out! P.S. - You can even use your Lopi to cook on! Now is the perfect time to invest in a beautiful Fireplace Xtrordinair® or Lopi® gas or wood heater. Come see our vast selection of fireplaces, inserts and stoves that can add the ambiance of fire to any home. Talk to us about your creative vision of fire and let us help you ignite the fire within.







116 Warn Pond Rd., Rte. 12 South, Oxford 607-843-2000

Hours: Mon., Tues., Wed., & Fri. 10 am-5 pm; Thurs. 10 am-6 pm; Saturday 9 am-1 pm

www.countrysideoxford.com



Follow us on Facebook for Recipes & Specials





FAMILY OWNED AND OPERATED IN OXFORD SINCE 1989





LOOKING FOR A NEW KITCHEN OR BATH...

COME TO THE #1 DESIGN CENTER IN CHENANGO COUNTY.









Our designers have over 50 years of combined experience.

BUDGET TO CUSTOM, WE CAN HELP!

Call or stop in today to start your dream kitchen or bath. Flooring • Windows

- Shower Doors
- Countertops-

Corian, Quartz, Granite & Laminate

NO INTEREST FINANCING

available to qualified buyers. Stop in for details.

WINDOWS • DOORS • SIDING • AWNINGS SCREEN & 3 SEASON ROOMS
 SHEDS
 PERGOLAS







• VINYL FENCE • ALUMINUM FENCE • CEDAR FENCE



VINYL RAILING
 ALUMINUM RAILING







COMPOSITE DECKING • POLY DECKING







DOCKS • CARPORTS • GARAGES • UTILITY & AGRICULTURE BLDS.

116 WARN POND RD., OXFORD - CALL FOR A FREE ESTIMATE 607-843-9834

Hours: Mon., Tues., Wed., & Fri. 10 am-5 pm; Thurs. 10 am-6 pm; Saturday 9 am-1 pm

YOUR COMPLETE **BIG/LITTLE HOME CENTER**

Kitchen Cabinets & Vanities

Omega Framed
Omega Full Access Frameless
WF Cabinetry
WF Capital
JSI Cabinetry Cubitac Cabinetry Avance Cabinetry
US Cabinet Framed
US Cabinet Frameless
Backwoods Amish Built RTA Kitchen Kompact Amerock Cabinet Hardware Wurth Cabinet Hardware Richeliu Cabinet Hardware

Rev-A-Shelf Cabinet Accessories

Outdoor Kitchens Open Air Outdoor Cabinetry Rock Run Aluminum Cabinetry

Countertops WilsonArt Quartz

Silestone Quartz Hanstone Quartz Dekton Sensa Granite Coran Solid Surface, Quartz & Endura Laminate - Custom & Postform

MSI Quartz Vanity Tops

Quartz & Granite Remee Cultured Marble, Granite, Quartz Stone Central Granite or Silestone Samuel Mueller Solid Surface Swanstone Solid Surface

Ceramic Tile & Stone
Florida Tile - Wall, Floor, Backsplash
Merola Tile - Wall, Floor, Backsplash
Lungaro Backsplash & Specialty Tile Earthen Treasure Granite, Marble, Stone Tile

Sheet & LVT Flooring
IVC Flexitec
Tarkett Fiberfloor
Floornation LVT Glue Down Congoleum Triversa LVT Click NextFloor StoneCast LVT Click NextFloor Scratchmaster LVT Click H*Flor Pikes Peak Click H*Flor PRESTG Artistry Glue Down/Click Trillium Cerameta LVT Glue Down Generations Lineage LVT Glue Down

Flooring BSL Hardwood Elite Advantage Engineered Hardwood Advanced Edge Sports Flooring

Carpet
NRF Select Carpet
Carpet Tile - Commercial & Residential
Indoor/Outdoor Carpet
Foss Carpet Tile
NEFS Carpet

Shower & Tub Walls

Samuel Mueller Solid Surface Swanstone Solid Surface Fibo Laminate Wedi Tub & Shower Systems Certified Wedi Pro Shower System Dealer

Shower Doors
Century Bathworks Shower Doors
Arizona Shower Door
Samuel Mueller Shower Doors

Samuel Mueller Bath Accessories Grab Bars, Shelves, Towel Bars, Hooks, Shower Niches/Storage Pods, Shower Seats - Fixed & Stand Alone

Maidstone Claw Foot Tubs, Kitchen & Bath Oak Pointe Stair & Railings Components Wood, Metal, Cable

CycloVac Central Vacuum Cleaners

Railings & Porch Posts Superior Plastics Vinyl Superior Plastics Cable

. Keylink Aluminum Keylink Aluminum Cable Eastern Illusions Vinyl Railings Eastern Ornamental Aluminum Evolve Solid Plastic Railings

Decking Clubhouse Cellular PVC

MoistureShield Composite
Evolve Solid Plastic Lumber & T&G Decking Evolve Solid Plastic Lumber & 1&G L Renew Decking & Trim Rhino Armadillo Decking TruNorth Composite Duxxbak Composite Decking Aeratis Cellular PVC Porch Flooring Siberian Larch Wood Decking Western Larch Wood Decking **Lunawood Thermowood Decking** Tropical Hardwood Decking Southern Yellow Pine Porch Flooring Western Red Cedar Boards, Decking, Siding Trimax Plastics Structural Plastic Lumber ZipUP Underdeck Ceiling Panels

Fencing Superior Plastics Vinyl Keylink Aluminum Masterlink Chain-link Eastern Illusions Vinyl Fence Eastern Ornamental Aluminum Eastern Cedar

Siding

Roval Vinyl Siding Foundry Vinyl Shakes & Siding MidAmerica Shutters & Siding Accessories Koma Cellular PVC Boards & Trim Metal Sales Steel Roofing & Wall Panels

Awnings - Retractable, Window, Door Pergolas, Sun Shades, Canopies Aristocrat Awnings Sunair Awnings

Agecraft Aluminum Awnings Screen & 3 Season Rooms

Ballew's Aluminum Screen Rooms
Ballew's Alum. Carport & Patio Covers Ballew's Mobile Home Roof Overs Ballew's Aluminum & Vinyl 3 Season Rms Aristocrat Aluminum & Vinyl 3 Season Rms

Outdoor Patio & Stone Veneers Adorn Firepits, Planters & Pavers

Genstone Veneer Panels Adorn Mortarless Stone Panels Interceramic Ledger Stone Slimstone Stone Veneer Sheets

Boat Docks

Tommy Docks & Accessories Techstar Dock Floats Dockmaster Boat Ramps DockEdge Dock Components & Accessories American Muscle Dock Components & Accessories

Doors & Windows

NC Fiberglass & Steel Entrance Doors
Wood & Molded Prehung Interior Doors
Woodgrain Interior & Exterior Wood Doors National Vinyl Sliding Doors Larson Storm Doors

National Vinyl Replacement Windows National Vinyl New Construction Windows

American Steel Carports, Garages, Ag Blds Catskill Sheds & Garages



Your Source for Steel, Stainless, Aluminum & More

Structural Shapes & Bars



Sheet & Plate Products



Concrete Reinforcing Products



Piles Decks & Grates



Additional Building Materials



Tube & Piping



Drainage Products



Snow Plow & Heavy Equipment Wear Parts



800-238-7833 or 607-674-6363

Fax: 607-674-9706

www.SteelSalesinc.com

Custom Fabrication

350 Ton Press Brake



OMAX Water Jet



Plate Roller



High Definition

Plasma Table

Cincinnati Hydraulic Shear







Our Customers Are Our First Priority

Our Pledge...

Our Customers are our first priority.
Reese-Marshall is here to serve you with your heating and cooling needs. We Pledge to constantly reaffirm this with our actions, which we have built our reputation on.

We Offer...

- · Free estimates for all installations
- · Automatic delivery with a guarantee
- 24-hour emergency service, 365 days a year
- · A variety of budget and burner service plans
- People who care about providing quality service

Our Area of Service...

Reese-Marshall Co. Inc.'s office and storage facility is located on County Road 32, in Norwich. Our service area extends to Norwich and the following areas:

- Oxford McDonough Guilford Preston
- Mt. Upton Gilbertsville Morris
- South New Berlin New Berlin Edmeston
- South Edmeston West Edmeston Pittsfield
- Sherburne North Norwich Earlville -Columbus Smyrna
- Otselic South Otselic Pitcher Plymouth
- · Sidney Bainbridge
- Hamilton Madison Morrisville Brookfield

Quality Products....

Reese-Marshall Co. Inc. carries a full line of quality fuels including B-10 Heating Oil, Diesel, Gasoline and Propane Gas.

Our Burner Service Department is fully equipped to handle any repair or installation.







Safe Quality Heating Systems

Thermo Pride Buderus Rinnai.

Thinking of a new heating system?

Don't hesitate to call for a free written estimate.



6254 County Road 32, Norwich, NY 13815 **PHONE (607) 334-3633**

www.reesemarshall.com • Demail: info@reesemarshall.com



All phases of Interior and Exterior Renovations

- New Construction
- Siding Roofing Additions

FREE ESTIMATES

Shem Peachey 315-983-2315


SPRING HOME

Design ideas to give your home a farmhouse feel

Farmhouse style homes are having a moment. A 2020 survey from Homes.com asked more than 5,000 adults across the United States about their favorite house style from a list that included bohemian craftsman, midcentury modern ranch, French chateau, and Tudor, among others. Modern farmhouse was the runaway winner, as participants in 42 of the 50 states indicated this simple, cozy style was their favorite.

Home renovation projects can help homeowners put their own unique stamp on their homes, and such projects can be both aesthetic and functional in nature. The following are some farmhouse design elements homeowners can consider as they look to transform their home interiors with this popular style in mind.

- Exposed beams: Exposed beams instantly evoke images of a farmhouse. The home improvement experts at BobVila.com note that this rustic renovation project can utilize real wood or faux beams that look like the real thing. Decorative beams that have nothing to do with a home's structural integrity can be installed by skilled do-it-yourselfers. However, even faux beams are heavy, and BobVila.com recommends homeowners have an engineer assess their existing structure prior to installation.
- Distressed wood finishes: Distressing is designed to make something look less than perfect. Distressed wood finishes can be found throughout many farmhouse style homes. Furniture and picture frames can provide the distressed look farmhouse fans are looking for. This is a relatively inexpensive project that many homeowners can tackle on their own after watching some online tutorials that recommend the right tools and



Septic Pumping and Septic Installation

Servicing Otsego County and the surrounding areas.

www.randyandbrendas.com

607-434-3556



607*434*3556 RANDY & BRENDA'S Excavating &
Bulldozing
Driveways &
Foundations
Gravel/Stone Hauled
Septics Dug
- Pumped & Repaired
Ponds Dug
10, 12 & 15 Yard
Dumpsters

dumpster

today!

For **ALL** Your





techniques to get the job done right.

- Kitchen sink: Many components combine to create a truly classic farmhouse kitchen. But perhaps no component is more essential than the classic farmhouse sink. The renovation experts at HGTV note that a classic farmhouse sink features a deep, wide basin. Farmhouse sinks are large enough to handle all the dishes that come after a big family meal. Oldfashioned porcelain sinks are worth consideration by homeowners who want their kitchen sinks to evoke a traditional farmhouse feel.
- Countertops: HGTV recommends butcher block countertops for homeowners who favor European farmhouse style. Homeowners overhauling their kitchens to create a farmhouse feel should consider installing a large island with a walnut butcher block countertop for an authentic farmhouse feel.

Farmhouse style homes are wildly popular. Some simple renovations can help homeowners with a fondness for farmhouse style bring this classic look into their homes. FH218159

5 Common Insurance Hazards to Prepare for This Spring

From Rainstorms to Potholes, These Tips Can Help to Prepare You Against Common Springtime Insurance Claims

For many people, the season of spring is eagerly welcomed after a long and cold winter. However, as many seasoned homeowners are aware, along with warmer temperatures and bright sunny days, spring can also bring its own set of issues. Continue reading to learn more about what insurance hazards are most common during the spring, and how to best prepare for them!

1. Flooding: April showers may bring May flowers but they can also lead to major issues in and out of flood zones. It's important to note that there is a difference between flood damage and water damage. While flood damage is typically caused by rainwater or overflowing bodies of water, actual water damage is more often caused by roof leaks, broken pipes and other home maintenance related issues. If you live in a residential flood zone, there is a good chance your mortgage company required you to purchase flood insurance while applying for the loan. In most cases, regular homeowner insurance will not cover damage caused by flooding

While flood damage is not 100% preventable, there are a few things you can do to lessen the likelihood of your home flooding.

- Install foundation vents or a sump pump
 Apply extra coatings of sealant to your foundation, walls, windows and doorways
- Point downspouts away from your home

2. Fallen Trees; High winds and lightning storms have the potential to cause some real damage to your home and property. According to a study conducted by Kent State University, there were nearly 400 deaths due to tree related incidents from 1995 - 2007. This is not including the non-death related falling-tree incidents. It's important to make sure your home and vehicles are both insured properly so that you will be covered in the event that a tree or tree branch were to fall on them. While we can't control the weather, there are a few things you can do to help the trees on your property better withstand these natural events.

Remove dead or partially attached branches that are hung high enough to potentially fall and cause damage or injury

- Remove cracked stems and forked branches
- Remove trees with hollow or decayed areas on the trunk or main limbs
- Remove trees that have mold or mushrooms growing from the bark as it could indicate a decaying or weakened internal structure Remove trees with heaving soil at the tree base as this can indicate an unsecure root system

3. Potholes: As spring approaches, it is not uncommon to see more potholes in the road. Unfortunately, these can ruin a vehicle's tires and even damage the wheel or frame of a vehicle if hit hard enough. Collision coverage will often cover pothole damage although it is best to consult your insurance agent about what your individual policy covers. It's important to keep an eye out for potholes and avoid them whenever possible. If you must drive over them, do so slowly and carefully to avoid damage to your vehicle. You might even consider reporting the pothole to your area's Department of Transportation for repair

4. Hail Damage: Along with thunder and lightning can come some pretty severe hail storms. These balls of ice can hit roofs, siding, and unprotected vehicles hard enough to create cracks, dents, and even break glass! Oftentimes damage caused by hail is covered under your homeowners policy, however it is always best to check with your agent when you have questions about coverage. Those who carry auto insurance should review their policies as well to be sure that they are covered for hail damage should it occur

To protect your home and vehicle from hail damage, you can do the following:

- Store vehicles inside a garage or under a carport whenever possible
- Alternatively, use a protective covering when a storm is approaching
 Find temporary shelter for your vehicle before a storm

- Home and Property:
 Carry out routine inspections to ensure your roof is in good shape
- Protect your windows with functional shutters
- Shelter your landscape and gardens with makeshift canopies

5. Driveway Cracks: Drastic weather and temperature changes can often cause driveway surfaces to move and crack. You'll want to review your home insurance policy to see if you are covered for this type of loss. It's important to address these cracks as soon as possible to prevent trip hazards as well as to take preventative measures against further damage. Depending on the type of driveway you have, you can help prevent cracking and safety hazards by doing the following:

- Apply an extra layer of sealant to an existing driveway

- Apply an exital appear or searant to an existing diversary

- Lift, level and reseal existing cracks and heaving

- Avoid leaving chemical leaks, excess dirt and other materials to sit on your concrete or asphalt driveway for long periods of time as they are porous and can weaken your driveway

Now that you are ready to tackle and evade these five insurance hazards, you might be interested in learning what else you can do to



www.nycm.com



BUILDING YOUR DREAM HOME JUST GOT MORE AFFORDABLE

Start Your Build. Just Pay Interest.

Make interest-only payments as stages of your home are being completed, plus you can manage your loan online for faster funding and real-time updates. Now, let's start building together!



Construction loans made easy. Scan to see how NBT Bank can get you moving!







Bundle Your Policies to Simplify and Save

SCANTHE QR CODETO FIND AN AGENT NEAR YOU FOR A FREE QUOTE

